# MS4559-52H Users Guide

Suisei Electronics System Co., Ltd 4<sup>th</sup> Edition issued June 2011

### 1. General Description

MS4559-52H is a writing target board for standard serial I/O mode used by connecting to EFP-I/1M or EFP-S2/S2V.

Reading and writing data to microcomputer 4559, 455A groups with built-in Renesas Electronics 4 bit QzROM, is enabled by using MS4559-52H.

IC socket for 52-pin 0.65mm pitch LQFP (PRQP052JA-A) (52P6A-A) is mounted on MS4559-52H.

<Packing contents>

- 1) MS4559-52H
- 2) Users guide (this manual)

External Figure of MS4559-52H is shown in Fig 1.1.

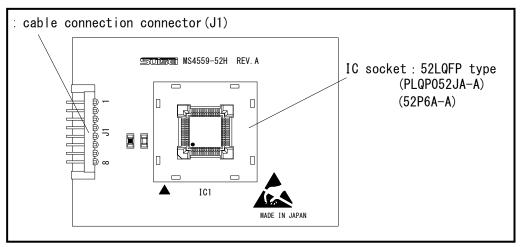


Fig 1.1 MS4559-52H External Figure

### 2. Device constitution and a connection method

### 2.1 Device constitution

Device constitution when you use MS4559-52H is shown in Fig.2.1.

Fig2.1 Device constitution

Main body	Unit	Cable	
EFP-I/1M	EF1SRP-05U		
	EF1SRP-05U + EF1CNT-96P	EF1TGCB-A(3-wire target connection cable)	
EFP-S2/S2V	*1	(separate sale)	
	EF1SRP-01US2		

<sup>\*1</sup>) when you use EF1SRP-05U in EFP-S2/S2V, EF1CNT-96P (separate sale) is necessary.

### 2.2 Connection Process

In case MS4559-52H is connected, please use EF1TGCB-A (3-wire target connection cable) as shown in Fig.2.1.

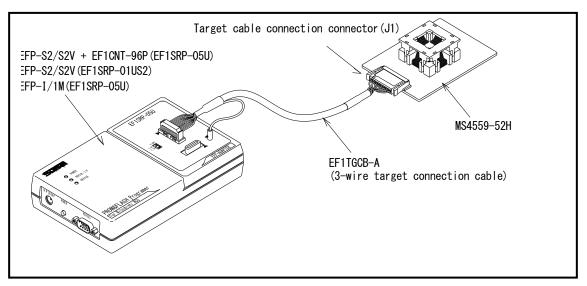


Fig.2.1 Connection with EF1TGCB-A (3-Wire Target Connection Cable)

## 3. List of Corresponding MCU and corresponding version

### 3.1 Corresponding MCU

A corresponding MCU list of MS4559-52H is shown in Fig.3.1.

Fig3.1 List of Corresponding MCU

Main body	Device type	Corresponding	Program memory	EF1SRP-05U SW
		MCU name	area	setting
EFP-I/1M	M34559G6	M34559G6FP	0h∼17FFh	T_VPP: 7.9V side*1
	(Vdd:4.5V Vpp:7.9V)			
	M3455AG8	M3455AG8FP	0h~1FFFh	
	(Vdd:4.5V Vpp:7.9V)	M040011G011		
	M3455AGC	M3455AGCFP	$0 \mathrm{h}{\sim}2\mathrm{FFFh}$	
	(Vdd:4.5V Vpp:7.9V)	M3455AGCFP		
EFP-S2/S2V	M34559G6(VDD:4 $\sim$	M94550CCED	0h∼17FFh	T_VPP : 7.9V side *1
	4.7V)	M34559G6FP		
	M3455AG8(VDD:4∼	M3455AG8FP	0h~1FFFh	
	4.7V)	M3499AG8FP		
	M3455AGC(VDD:4~	M3455AGCFP	$0 \mathrm{h}{\sim}2\mathrm{FFFh}$	
	4.7V)	M3499AGCFP		

<sup>\*1)</sup> when you use EF1SRP-05U in EFP-S2/S2V, EF1CNT-96P (separate sale) is necessary.

### 3.2 About Software version(S/W)

Please download the latest version up data on the following site when the S/W version.

Please use S/W of the latest version and confirm S/W version regularly.

### [S/W version confirmation method]

The version numbers are displayed by [Help]→[About] in the WinEFP or WinEFP2 window menu.

### < EFP-I/IM S/W the latest free download site >

http://www.suisei.co.jp/download\_e/productdata\_efp1\_e.html

# < EFP-S2 S/W the latest free download site >

http://www.suisei.co.jp/download\_e/productdata\_s2\_e.html

## < EFP-S2V S/W the latest free download site >

http://www.suisei.co.jp/download\_e/productdata\_s2\_e.html

### Note on Corresponding Versions

Above corresponding versions might change without notice on account of the future capability improvement, etc. Furthermore in case the upgrade procedure manual is attached when this product is purchased, please refer to that manual as a priority.

# 4. Insertion Direction of MCU and cleaning of IC socket

### 4.1 Insertion Direction of MCU

When MCU is inserted, No.1 pin of the IC socket on MS4559-52H and MCU's No.1 pin should be connected. The wrong insertion would cause a serious breakage of MCU.

Insertion direction of MCU is shown in Fig.4.1.

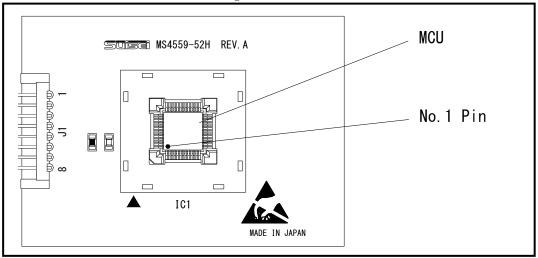


Fig.4.1 Insertion Direction of MCU

#### 4.2 Cleaning of IC Socket

A contact pin inside of the IC socket of the MCU unit might deteriorate and a contact failure might occur because of the number of times used and its age of service. As the contact failure may cause incorrect writing of MCU and malfunction of the writer, please take the below measures.

Though enquiries on contact failures can be made, we regard IC sockets as consumable supplies. We may recommend you to replace them if a contact failure of IC socket occurs due to its use deterioration.

### Measures against IC Socket Contact Failure

- (i) Please clean the contact pin surface inside of IC socket with a brush, etc. regularly, depending on the number of times used.
- (ii) If the product is not to be used for a long period, please keep it with less humidity in a plastic bag, etc.

### [Recommended item for cleaning]

About the cleaning of the contact pin in the IC socket, we recommend the use of the nanotech brush (Kita Mfg Co.,Ltd).

The nanotech brush can remove the dirt which stuck to a contact pin, a very small amount of metastasis of solder. When a contact poor problem occurred, please try it.

About nanotech brush, please ask us or Kita Mfg.Co.Ltd (refer to the following site).

Nanotech brush (Kita Mfg Co., Ltd.) http://www.kita-mfg.com/pro\_nanotech\_e.html

# 5. List of Pin Connection

Connector terminal names target cable connection connector of MS4559-52H is shown in List 5.1.

List 5.1 Terminal List of target connection connector (J1)

Pin No.	Terminal Name	I/O(writer	Pin No.	Terminal Name	I/O(writer
		side)			side)
1	BUSY	Input	5	SDA	I/O
2	VPP	Output	6	PGM/OE	Output
3	VDD	Output	7	RESET	Output
4	SCLK	Output	8	GND	_